MARKET SURVEY (JUNE 2008) H.R.M. WAREHOUSES



This survey included every warehouse building with a total rentable area of 20,000 ft² or greater, available for rent in the Halifax Regional Municipality. Rental, operating expense and vacancy data was collected on 145 buildings with an aggregate rentable area of 7,290,121 ft², using a team of trained researchers. The survey successfully collected information on 94% of the rental stock polled. Data analysis prior to June 2006 is based on information gathered by a similar but smaller survey conducted by Cushman & Wakefield LePage for PWGSC.

Vacancy Rates


The vacancy rate *excludes* any space available for sub-lease: it is the total amount of space which is vacant and not currently leased. Our survey measured the overall vacancy rate in the urban area of H.R.M. (The industrial parks which lie outside the urban area are largely populated by owner occupied buildings). Vacancy rates prior to June 2006 are based on data collected by the Cushman & Wakefield LePage surveys, and employ heuristic algorithms which compensate for missing data. At 5.63%, the overall vacancy rate is the lowest it has been in six years. New supply will send it up marginally in the year to come, though in general, buildings are constructed as demand dictates, so the change will not be significant.

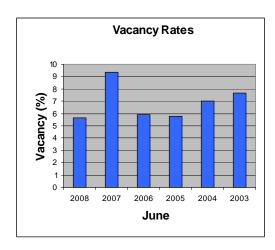
Our survey also measured the vacancy rate by geographic node. The graph indicates the current vacancy rate in each of the following locations: Atlantic Acres Industrial Park 10.55%; Bayers Lake Industrial Park 11.53%; Bedford 11.68%; Burnside/City of Lakes Industrial Park 4.91%; Central Halifax 5.12%; Ragged Lake Industrial Park 0%; Sackville Industrial Park 9.58%.

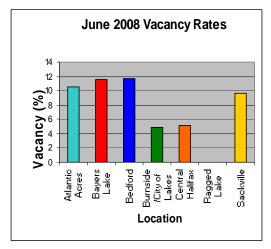
The *overall* vacancy rate is a useful predictor of changes in the net absolute rental rate/ft². A falling vacancy rate portends increasing rents and vice versa. Empirical data indicates that net absolute rent/ft² movements follow the following pattern in a *falling* vacancy rate market: Fairly Stable ($\ge 12\% < 16\%$); Very Slight Increase, Reduced Rental Incentives ($\ge 10\% < 12\%$); Slight Increase, Rental Incentives Removed ($\ge 8\% < 10\%$); Modest Increase ($\ge 6\% < 8\%$); Strong Increase ($\ge 4\% < 6\%$); Major Increase (< 4%).

Forecast (Next 12 months)

We anticipate that the overall vacancy rate will rise to 5.67% from the current 5.63%. There will be a 2% increase in the net absolute rent/ft².









Real Estate Counsellors, Brokers and Valuers 6182 North St. Halifax, N.S. B3K 1P5 Internet: www.turnerdrake.com

E-Mail: tdp@turnerdrake.com Tel.: 1-902-429-1811 Fax: 1-902-429-1891

©2008 Turner Drake & Partners Ltd. This material may be used, copied and distributed provided that the appropriate attribution and copyright is