MARKET SURVEY (JUNE 2013) GREATER FREDERICTON OFFICES

Scope

This survey included every office building with a total rentable area of at least 5,000 ft.², available for rent in the Greater Fredericton Area. A team of trained researchers collected rental, operating expense and vacancy data on 53 buildings with an aggregate rentable area of 2,193,465 ft². The survey successfully collected information on 100% of the rental stock polled. The following results flow from what we believe is the most comprehensive survey of office space ever undertaken in Greater Fredericton.

Vacancy and Rental Rates


The vacancy rate excludes any space available for sub-lease: it is the total amount of space which is vacant and not currently leased. Our survey measured vacancy and rental rates by class of building. Class A buildings command the highest rents in their community and have distinctive design and lobbies. Class B buildings offer "no frills" modern, air conditioned space. Class C buildings make up the remainder of the office rental market. The vacancy rate and net rental rate are inversely correlated: empirical data indicates that generally a falling vacancy rate portends a rising net rental rate, while a rising vacancy rate indicates that net rental rate increases will moderate or even fall.

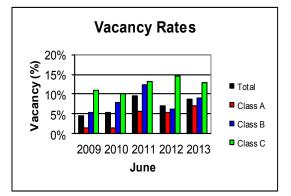
The vacancy rate in Fredericton increased over the last twelve months, rising from 6.97% to 8.72%. Net rents decreased slightly in each building class, bringing the overall rate down from \$12.97/ft.² in 2012 to \$12.88/ft.² in 2013. The current vacancy rates in Greater Fredericton are: Class A 7.13%; Class B 8.93%, Class C 13.02%; Overall 8.72%. The current average net absolute rental rates per square foot are: Class A \$14.49; Class B \$12.70; Class C \$11.70; Overall \$12.88.

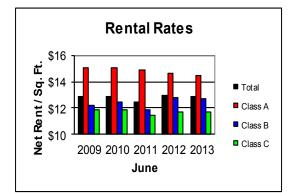
Our survey includes all the major centres in Atlantic Canada. The overall office vacancy rate by location is as follows: Greater Fredericton 8.72%; Greater Saint John 18.50%; Greater Moncton 7.72%; Greater St. John's 6.93%; Halifax Regional Municipality 8.52%.

Forecast (Next 12 months)

We anticipate that the overall vacancy rate will decrease slightly to 7.26% in the next year from the current 8.72%, driven by a slight increase in demand. We predict that there will be an accompanying modest increase in net absolute rent/ft.².









Real Estate Counsellors, Brokers and Valuers 6182 North St., Halifax, N.S. B3K 1P5 Tel: 1-902-429-1811

> NB Office Tel: 1-506-634-1811 PE Office Tel: 1-902-368-1811 NL Office Tel: 1-709-722-1811

Toll Free Tel: 1-800-567-3033 Fax: 1-902-429-1891 Internet: www.turnerdrake.com E-Mail: tdp@turnerdrake.com

©2013 Turner Drake & Partners Ltd. This material may be used, copied and distributed provided that the appropriate attribution and copyright is accorded to Turner Drake & Partners Ltd. Whilst every effort has been made to ensure the accuracy and completeness of this Market Survey, no liability is assumed by Turner Drake & Partners Ltd. for errors and omissions. This bulletin is distributed without charge on the understanding that the contents do not render legal, accounting, appraisal or other professional services.